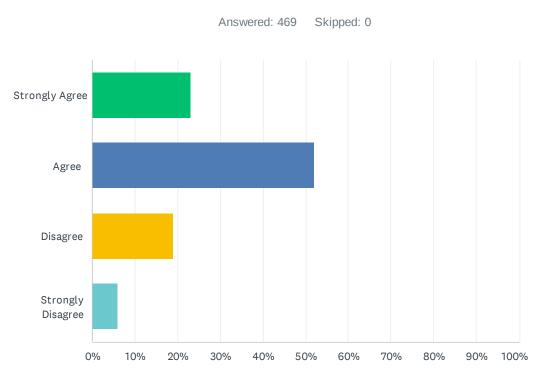
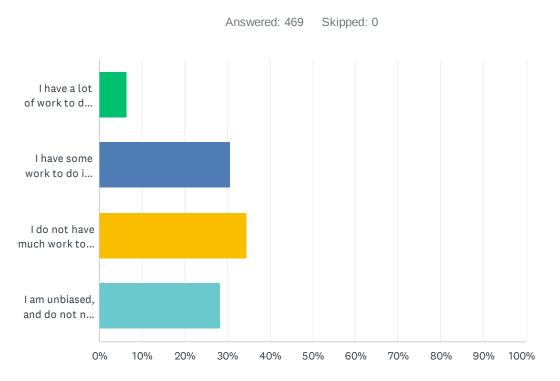
# Q1 The Washington State Patrol fosters a workplace that allows the employees to be authentically themselves



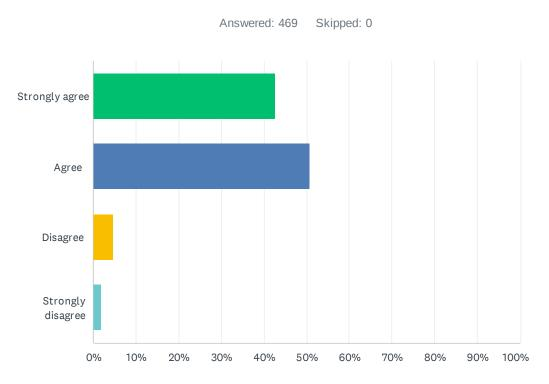
ANSWER CHOICES	RESPONSES	
Strongly Agree	23.03%	108
Agree	52.03%	244
Disagree	18.98%	89
Strongly Disagree	5.97%	28
TOTAL		469



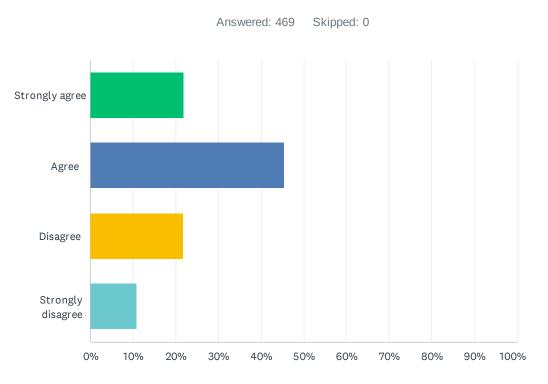
## Q2 Which statement applies to you most accurately?

ANSWER CHOICES	RESPONSES	
I have a lot of work to do in order to eliminate bias	6.40%	30
I have some work to do in order to eliminate bias	30.70%	144
I do not have much work to do in order to eliminate bias	34.54%	162
I am unbiased, and do not need any further training	28.36%	133
TOTAL		469

## Q3 My supervisor is committed to and supports diversity, equity, and inclusion.

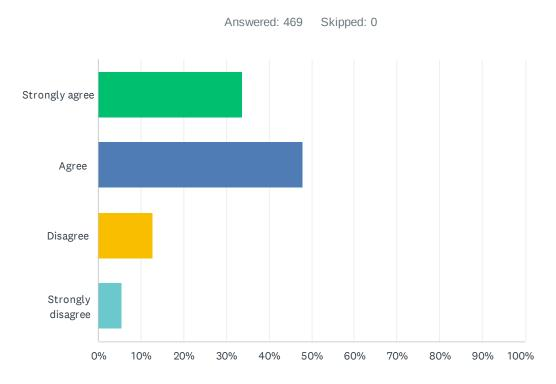


ANSWER CHOICES	RESPONSES	
Strongly agree	42.64%	200
Agree	50.75%	238
Disagree	4.69%	22
Strongly disagree	1.92%	9
TOTAL		469



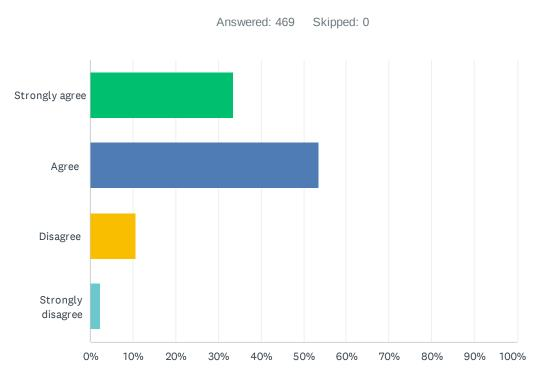
ANSWER CHOICES	RESPONSES	
Strongly agree	21.96%	103
Agree	45.42%	213
Disagree	21.75%	102
Strongly disagree	10.87%	51
TOTAL		469

## Q5 Employees of all genders are valued equally by the agency.



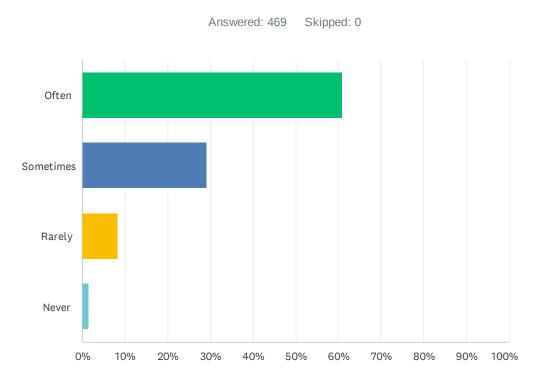
ANSWER CHOICES	RESPONSES	
Strongly agree	33.69% 15	58
Agree	47.97% 22	25
Disagree	12.79%	60
Strongly disagree	5.54% 2	26
TOTAL	46	69

# Q6 Getting to know people with backgrounds different from my own has been easy at this agency.

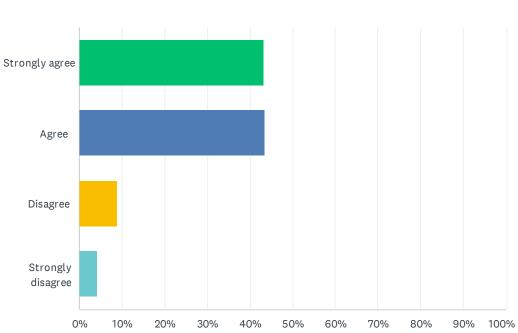


ANSWER CHOICES	RESPONSES	
Strongly agree	33.48%	157
Agree	53.52%	251
Disagree	10.66%	50
Strongly disagree	2.35%	11
TOTAL		469

# Q7 Employees of different backgrounds are treated fairly in the internal promotion process.



ANSWER CHOICES	RESPONSES	
Often	60.98% 28	6
Sometimes	29.21% 13	7
Rarely	8.32% 3	9
Never	1.49%	7
TOTAL	46	9



	Strongly disagree										
	09	% 109	% 20%	o 30%	40%	50%	60%	70%	80%	90%	100%
ANSWER CHOICES	5						RE	SPONS	ES		
Strongly agree							43	.28%			
Agree							43	.50%			
Disagree							8.9	96%			
Strongly disagree							4.2	26%			
TOTAL											

TOTAL

203

204

42

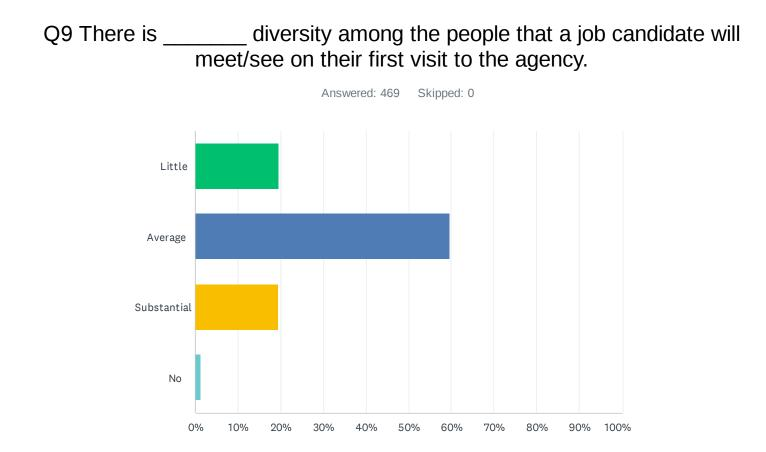
20

469

## Q8 I feel appreciated in my work unit.

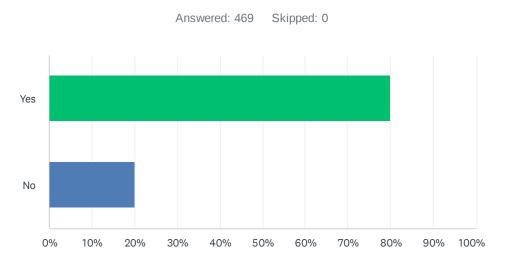
Answered: 469

Skipped: 0



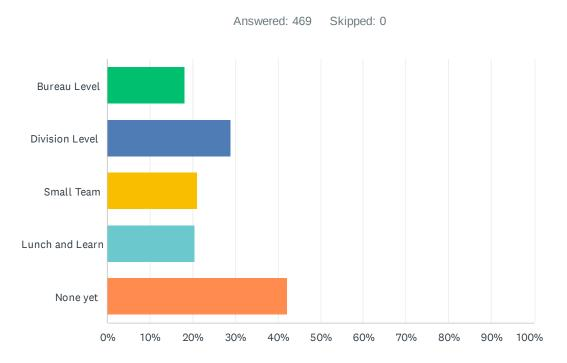
ANSWER CHOICES	RESPONSES
Little	19.62% 92
Average	59.70% 280
Substantial	19.40% 91
No	1.28% 6
TOTAL	469

## Q10 I would recommend WSP as a great place to work.



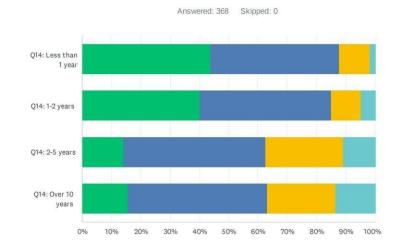
ANSWER CHOICES	RESPONSES	
Yes	79.96%	375
No	20.04%	94
TOTAL		469

# Q11 Which training from the WSP Diversity, Equity, and Inclusion Office have you attended? Select all that apply.

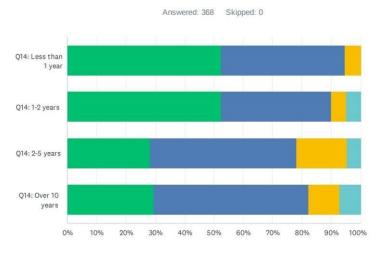


ANSWER CHOICES	RESPONSES
Bureau Level	18.12% 85
Division Level	29.00% 136
Small Team	21.11% 99
Lunch and Learn	20.47% 96
None yet	42.22% 198
Total Respondents: 469	

### Highlight of DEI Pulse Survey 2023 by Demographic



	Strongly ag	Agree	e 📒 D	isagree Stro	ngly dis	
	STRONGLY AGREE		AGREE	DISAGREE	STRONGLY DISAGREE	TOTAL
Q14: Less than 1 year		43.86% 25	43.86% 25	10.53% 6	1.75% 1	15.49% 57
Q14: 1-2 years		40.00% 16	45.00% 18	10.00% 4	5.00% 2	10.87% 40
Q14: 2-5 years		14.06% 9	48.44% 31	26.56% 17	10.94% 7	17.39% 64
Q14: Over 10 years		15.46% 32	47.83% 99	23.19% 48	13.53% 28	56.25% 207
Total Respondents	82		173	75	38	368



### Q5 Employees of all genders are valued equally by the agency.

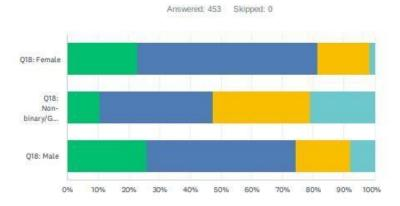
	STRONGLY AGREE		AGREE	DISAGREE	STRONGLY DISAGREE	TOTAL
Q14: Less than 1 year		52.63% 30	42.11% 24	5.26% 3	0.00% C	
Q14: 1-2 years		52.50% 21	37.50% 15	5.00% 2	5.00%	10.87% 40
Q14: 2-5 years		28.13% 18	50.00% 32	17.19% 11	4.69% 3	
Q14: Over 10 years		29.47% 61	52.66% 109	10.63% 22	7.25% 15	
Total Respondents	130		180	38	20	368

Disagree

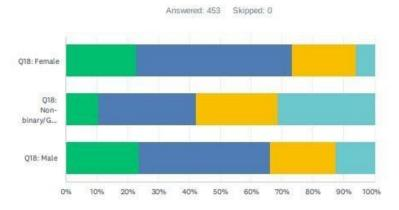
Strongly dis...

📕 Strongly ag... 📕 Agree

### Q1 The Washington State Patrol fosters a workplace that allows the employees to be authentically themselves

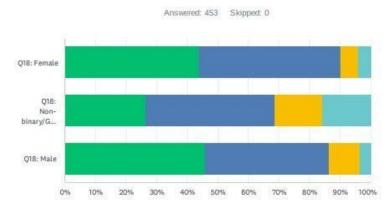


S	trongly Ag 📕 Agree	Disagree	Strongly Di		
	STRONGLY AGREE	AGREE	DISAGREE	STRONGLY DISAGREE	TOTAL
Q18: Female	22.70%	58.92%	16.76%	1.62%	40.84%
	42	109	31	3	185
Q18: Non-binary/Gender non-conforming	10.53%	36.84%	31.58%	21.05%	4.19%
	2	7	6	4	19
Q18: Male	25.70%	48.59%	17.67%	8.03%	54.97%
	64	121	44	20	249
Total Respondents	108	237	81	27	453

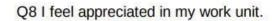


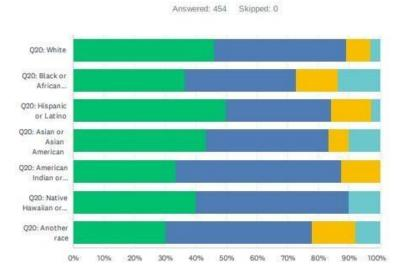
St.	rongly ag 📕 Agree	Disagree	Strongly dis.		
	STRONGLY AGREE	AGREE	DISAGREE	STRONGLY DISAGREE	TOTAL
Q18: Female	22.70%	50.81%	20.54%	5.95%	40.84%
	42	94	38	11	185
Q18: Non-binary/Gender non-conforming	10.53%	31.58%	26.32%	31.58%	4.19%
	2	6	5	6	19
Q18: Male	23.69%	42.57%	21.29%	12.45%	54.97%
	59	106	53	31	249
Total Respondents	103	206	96	48	453

### Q8 I feel appreciated in my work unit.



🛄 s	trongly ag 📕 Agree 📒	Disagree	Strongly dis.	41 2	
	STRONGLY AGREE	AGREE	DISAGREE	STRONGLY DISAGREE	TOTAL
Q18: Female	43.78% 81	46.49% 86	5.41% 10	4.32% 8	40.84% 185
Q18: Non-binary/Gender non-conforming	26.32% 5	42.11% 8	15.79% 3	15.79% 3	4.19%
Q18: Male	45.78% 114	40.56% 101	10.04% 25	3.61% 9	54.97% 249
Total Respondents	200	195	38	20	45

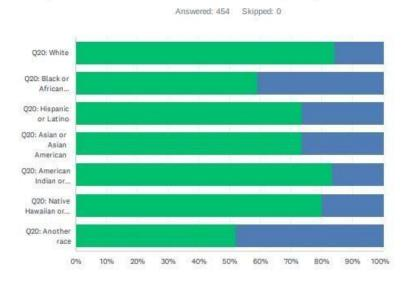




📕 Strongly ag... 📕 Agree 🧧 Disagree 📲 Strongly dis...

	STRONGLY AGREE	AGREE	DISAGREE	STRONGLY DISAGREE	TOTAL
Q20: White	46.11% 160	42.94% 149	8.07% 28	2.88% 10	76.43% 347
Q20: Black or African American	36.36%	36.36%	13.64%	13.64%	4.85%
	8	8	3	3	22
Q20: Hispanic or Latino	50.00%	34.21%	13.16%	2.63%	8.37%
	19	13	5	1	38
Q20: Asian or Asian American	43.33%	40.00%	6.67%	10.00%	6.61%
	13	12	2	3	30
Q20: American Indian or Alaska Native	33.33%	54.17%	12.50%	0.00%	5.29%
	8	13	3	0	24
Q20: Native Hawaiian or other Pacific Islander	40.00%	50.00%	0.00%	10.00%	2.20%
	4	5	0	1	10
Q20: Another race	30.00%	48.00%	14.00%	8.00%	11.01%
	15	24	7	4	50
Total Respondents	199	196	40	19	454

### Q10 I would recommend WSP as a great place to work.



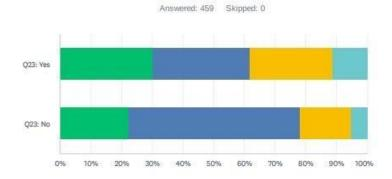
Yes No

	YES	NO	TOTAL
Q20: White	84.15%	15.85%	76.43%
	292	55	347
Q20: Black or African American	59.09%	40.91%	4.85%
	13	9	22
Q20: Hispanic or Latino	73.68%	26.32%	8.37%
	28	10	38
Q20: Asian or Asian American	73.33%	26.67%	6.61%
	22	8	30
Q20: American Indian or Alaska Native	83.33%	16.67%	5.29%
	20	4	24
Q20: Native Hawaiian or other Pacific Islander	80.00%	20.00%	2.20%
	8	2	10
Q20: Another race	52.00%	48.00%	11.01%
	26	24	50
Total Respondents	365	89	454

### **Highlights by Disability Status**

#### Question 23: Do you have a disability? Yes/No

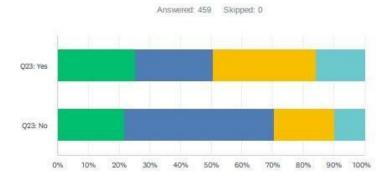
### Q1 The Washington State Patrol fosters a workplace that allows the employees to be authentically themselves



	Strongly Ag 🛃 A	gree	Disagree 🚺 St	rongly Di	
	STRONGLY AGREE	AGREE	DISAGREE	STRONGLY DISAGREE	TOTAL
Q23: Yes	30.16% 19	31.75% 20	26.98% 17	11.11% 7	13.73% 63
Q23: No	22.22% 88	55.81% 221	16.92% 67	5.05% 20	86.27% 396
Total Respondents	107	241	84	27	459

### Highlights by Disability Status

#### Question 23: Do you have a disability? Yes/No

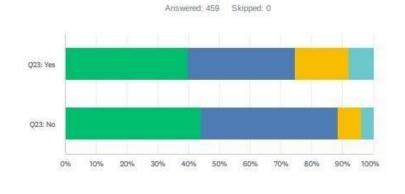


	Strongly ag 🕅 A	gree 🧧	Disagree 🛛 📰 St	rongly dis	
	STRONGLY AGREE	AGREE	DISAGREE	STRONGLY DISAGREE	TOTAL
Q23: Yes	25.40% 16	25.40% 16	33.33% 21	15.87% 10	13.73% 63
Q23: No	21.72% 86	48.74% 193	19.44% 77	10.10% 40	86.27% 396
Total Respondents	102	209	98	50	459

### Highlights by Disability Status

### Question 23: Do you have a disability? Yes/No

### Q8 I feel appreciated in my work unit.



	Strongly ag 🔳	Agree 🧧	Disagree 🛛 📕 St	rongly dis	
	STRONGLY AGREE	AGREE	DISAGREE	STRONGLY DISAGREE	TOTAL
Q23: Yes	39.68% 25	34.92% 22	17.46% 11	7.94%	13.73% 63
Q23: No	44.19% 175	44.44% 176	7.58% 30	3.79% 15	
Total Respondents	200	198	41	20	459